
MWPF Default Portfolio

31 May 2022










Fund Size

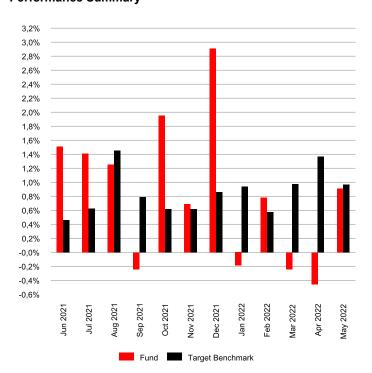
257

Asset Allocation





Performance Summary



39,28% 21,24% 15,27% 7,45% 4,91% 4,62% 1,53% 0,53% 0,95% 0,92% 0,90% 0,70% Africa Equity 0,78% 0,47% 0,47% SA Inflation-Linked Bonds SA Equity SA Listed Property Offshore Listed Property Offshore Cash SA Unlisted Property SA Hedge SA Nominal Bonds SA Cash SA Private Equity Offshore Equity Offshore Alternatives Offshore Bonds SA Income

Performance Analysis

	Fund	Target Benchmark
1 Month	0.91%	0.96%
3 Months	0.22%	3.32%
6 Months	3.74%	5.68%
YTD	0.81%	4.89%
1 Year	10.73%	10.39%
3 Years (annualised)	9.43%	8.94%
5 Years (annualised)	8.14%	8.94%
Inception (annualised)	12.94%	9.97%
Inception (cumulative)	1253.38%	714.47%
Highest Rolling 1 Year Return	29.35%	18.29%
Lowest Rolling 1 Year Return	-3.31%	4.61%

Risk Analysis

	Fund	Target Benchmark
Volatility (annualised)	4.88%	1.60%
% Positive Months	78.99%	98.05%
% Negative Months	21.01%	1.95%
Best Month	6.45%	2.32%
Worst Month	-6.26%	-0.57%
Average Negative Months	-0.91%	-0.31%
Maximum Drawdown	-7.37%	-0.57%
Tracking Error	8.22%	-
Sharpe Ratio	0.13	-